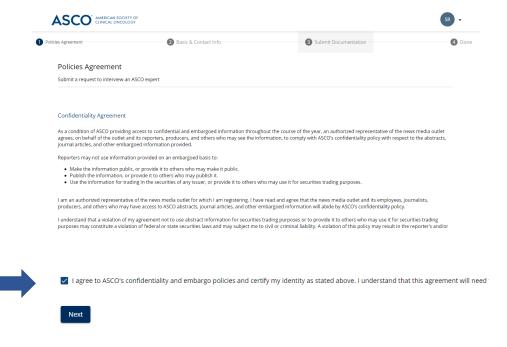
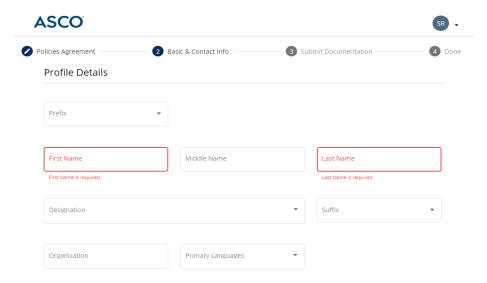
Step-by-Step Guide - How to Renew ASCO Media Credentials

Step 1: Log into your Media HQ account. If at any point you forget your email and/or password, please click the "Need Help?" button on the asco.org login page or contact mediaregistration@asco.org for further assistance.

Step 2: Agree to ASCO's Confidentiality and Embargo Policies. *If you do not see this page, please contact* <u>mediaregistration@asco.org</u> for assistance.

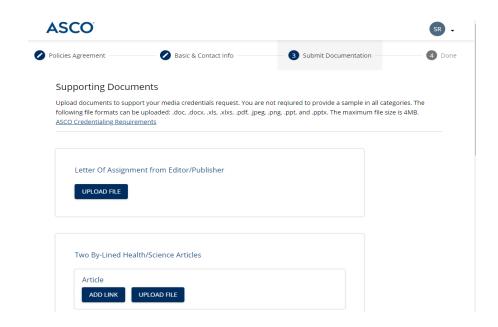


Step 3: Provide/update contact and media outlet information.



Step-by-Step Guide - How to Renew ASCO Media Credentials

Step 4: Upload supporting documents. See here for criteria for obtaining ASCO media credentials.



Step 5: A member of ASCO's Media Team will review your request for media credentials within three to five business days. As a reminder, no additional registration is needed in order to gain access to the embargoed meeting materials and/or meeting slides and presentations; you will receive access to all meeting information if your media credentials request is approved.



^{*}Please note, this page serves as a confirmation that ASCO has received your request. You will not receive an email at this time.