ASCO's Quality Training Program

Project Title: Outpatient oncology office telephone system improvement project

Presenter's Names: Ellen Ronnen, MD and Tina Flocco, APN Institution: Regional Cancer Care Associates: Central Jersey Division

Date: 3/6/14



Institutional Overview

- Regional Cancer Care Associates is an Oncology physician network (92 Oncologists 32 NPs) in New Jersey, providing over 50% of the cancer care in NJ. RCCA is made up of 11 community private practice groups.
- The Central Jersey Division has 7 physicians and 2 NPs and works out of two offices. The Division sees 20,000 pts per year with 2500 new visits per year.



Problem Statement

■ Telephone access for patients is their primary mode of communication with a doctor's office; ineffective phone systems results in patient low satisfaction rates. 30% of RCCA-CJ Division's patients in November 2013 perceived a call wait time longer than 5 minutes, 30% did not have their call reason resolved and 42% expressed dissatisfaction with the phone system.



Team Members

Team Leader:

Ellen Ronnen, MD

Team Members:

- Allied Health Care Tina Flocco NP
- Front Desk Managers Tom Ryan, Stacy Rosa
- Front Desk Staff- Fatima Braxton, Elaine Brown, Camille Fisher, Christina Flores, Denise Geres, Alexandra Greico, Ashley Gruich, Janeen McLendon, Fran Michalski,

Project Sponsor:

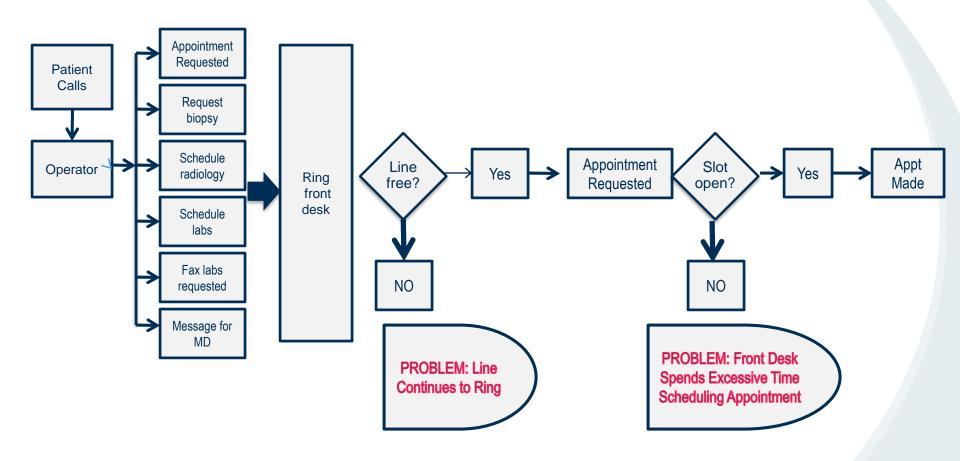
Bruno Fang, MD

Improvement Coach:

Amy Guthrie, RN



Process Map





Exploring the problem

Dear Dr. Karp,

Today I missed my first Oncology Appointment in 14 years — and it wasn't my fault. My Appointment Card shows my appointment for today at the New Brunswick Office at 205 Easton Ave. I didn't get a reminder call but I wrote that off to yesterday being Columbus Day. My husband took the day off to cover babysitting for our Granddaughter, and as is my custom, I set off for my appointment with a goal to arrive 15 minutes early. Imagine my surprise and distress when I arrived at the office, only to find the building was no longer there — just a hole in the ground.

Returning home, I called the office number, and after several minutes, I was routed to an operator, who informed me that the office was now in Somerset. She then said I was being transferred me to the main desk, but the phone rang for 20 minutes with no answer. I drove over to the Fast Brunswick Office, and the receptionist tried to help – she spoke to you and set me up for a replacement appointment at 12:40 – cutting it close but she said you would keep it open until 1:00. She wrote out some directions and gave me a card with a phone number that was supposed to be the direct phone number to the desk in Somerset. I ran into traffic and was a little lost trying to follow the directions but was still trying to get there – I pulled over to call the office at the number I was given – 732-271-4398. I was told that the number I dialed is no longer in service.



Cause & Effect Diagram

People/staff Sick calls resulting in fewer staff members to answer phones Patients moods slowing down front desk Patients at front desk by mistake (should be at chemotherapy scheduling area) Front desk asked to fulfill requests inappropriately Inadequate training of operators Inadequate training of front desk

Intake calls time consuming

Doctor has no available appts

New patient with complicated needs

Radiology/blood transfusion requests take long time to schedule

Schedule

Mechanical

Limited lines on each phone

Operator sending calls when front desk on phone b/c can't see when phone is in use

Front desk staff leaving desk and not putting phone on "do not disturb"

EMR goes down at times bringing work to a halt

Doctor requests unreasonable things

Volume of phone calls too high for number of staff members

Scheduling chemotherapy at the hospital

Structure requires FD to be answering phones while taking care of live patients checking out:

Lack of standardized procedures at front desk; high variability

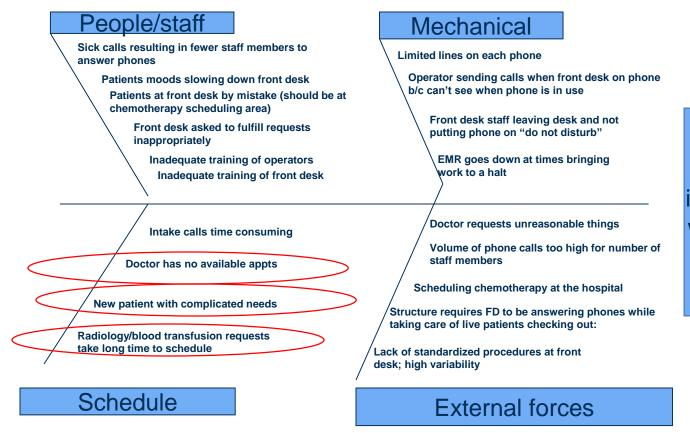
External forces

Patient can't get their issues resolved with front desk in person or on phone





Cause & Effect Diagram



Patient can't get their issues resolved with front desk in person or on phone



Diagnostic Data

- Complaints about phone system from patients and other health care providers
- Operator poll found most calls for front desk and nursing
- Cause and effect diagram created during two brainstorming sessions with front desk staff (10 employees)
- Scheduling was identified as the main branch contributing to problem
- At both sessions, all FD staff stated "difficulty scheduling doctor's appointments due to lack of appts available" was greatest obstacle to completing phone calls in a timely manner
- Radiology/biopsy scheduling and managing complicated new patient requests identified as second biggest problem in tying up phones



Aim Statement

 By February 15, 2014, 80% of RCCA-CJ Division's outpatients will perceive a telephone call wait time less than 5 minutes, 80% will have their telephone call reason resolved at call completion and 68% will be satisfied with the phone system.



Measures

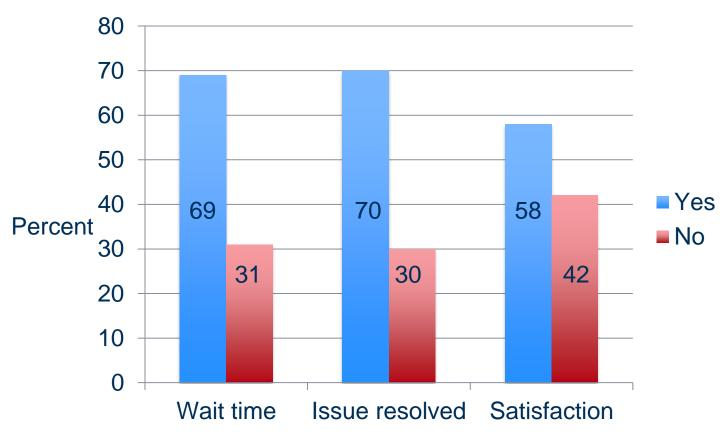
	Process Measure	Outcome Measure	Balance Measure	
What is your measure?	Wait times for making appts	Improve patient satisfaction with the phone system	Wait time for appt in person	
Patient population (exclusions if any)	All adult patients accessing outpatient phones for appt	All adult phone program patients	All adult pts visiting office needing appts	
Calculation methodology	Time patient calls; time patient appt is made	Numerator: Pts filling out survey who feel satisfied with phone system usually or always. Denominator: All patients filling out survey	Time patient gets to the front desk; time appt is made	
Data source	Operator/front desk staff, audit trails	Pt surveys	Front desk staff/audit trails	
Data collection frequency	All appts made over two months by phone	Surveys collected over 1-2 weeks each 8 weeks	All appts made in person for two months	
Data Quality	Requires accurate writing of time called and data extraction from audit trail	Requires pts to accurately complete surveys; subjective	Requires accurate documentation by front desk of time pt arrives there for appt	





Baseline Data

100 outpatients surveyed



Wait time: wait time < 5 minutes when calling outpatient office Issue resolved: Issue resolved when phone call complete

Satisfaction: Patient satisfied with telephone system



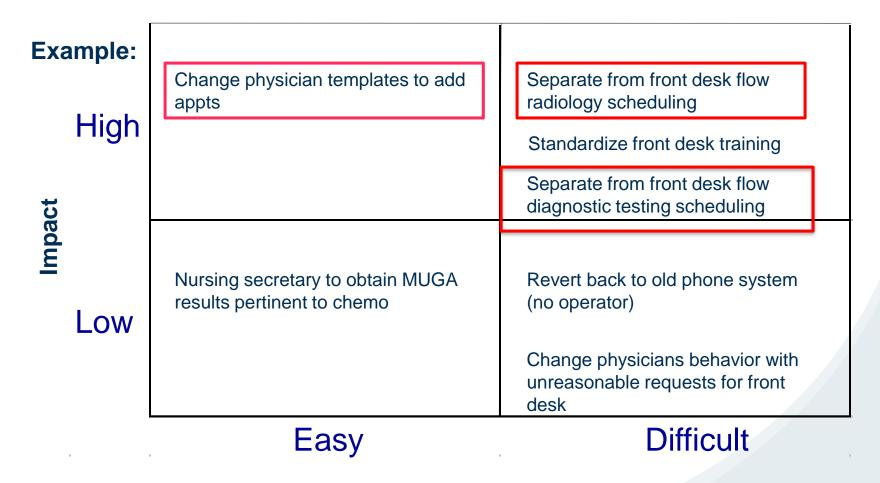
Prioritized List of Changes (Priority/Pay-Off Matrix)

	High	Change physician templates to add appts	Separate from front desk flow radiology/biopsy scheduling Standardize front desk training Separate from front desk flow new patient diagnostic testing
	Low	Nursing secretary to obtain MUGA and other results pertinent to chemo	Revert back to old phone system (no operator) Change physicians behavior with unreasonable requests for front desk
	<u>'</u>	<u></u>	

Easy

Difficult

Prioritized List of Changes (Priority/Pay-Off Matrix)



100 outpatients surveyed



Wait time: wait time < 5 minutes when calling outpatient office Issue resolved: Issue resolved when phone call complete

Satisfaction: Patient satisfied with telephone system





- Operator and FD was directly observed
- Average daily calls to operator: 340
- Of 340 average calls, 118 (35%) go to FD
- Of 118 calls, 60 (approx 50%) are for appts



60 calls from operator; 30 needing appt

80 patients waiting to get check out appts

10 patients needing appt for blood transfusion



30 calls from the MDs/NPs in office

5 patients needing inpatient Chemo arranged

10 patients needing further Path testing (forms done and confirmation path sent)





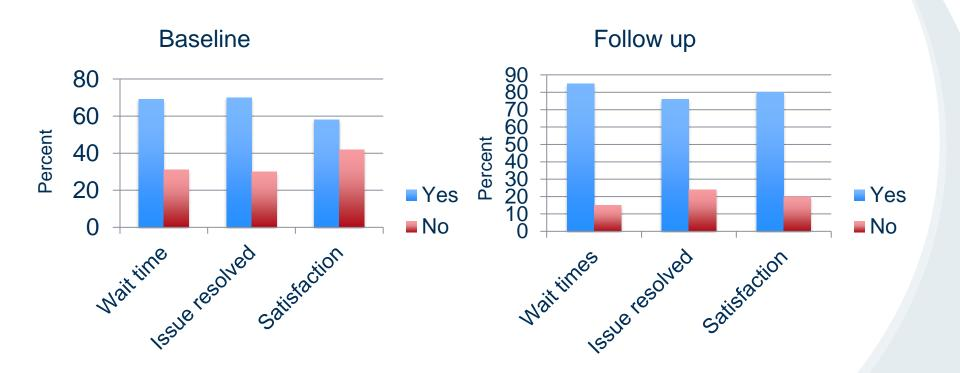
PDSA Plan (Tests of Change)

Date of PDSA cycle	Description of intervention	Results	Action steps
1/2/14-2/10/14	Change physician templates to increase # of daily appts available	Front desk stated appts easier to make	Keep changed templates
1/2/14-2/10/14	Create patient liaison position to separate out radiology/biopsy and new pt testing scheduling from front desk flow	Patient satisfaction increased and wait times decreased Issues weren't more consistently resolved at call end	Add appointment line





100 outpatients surveyed

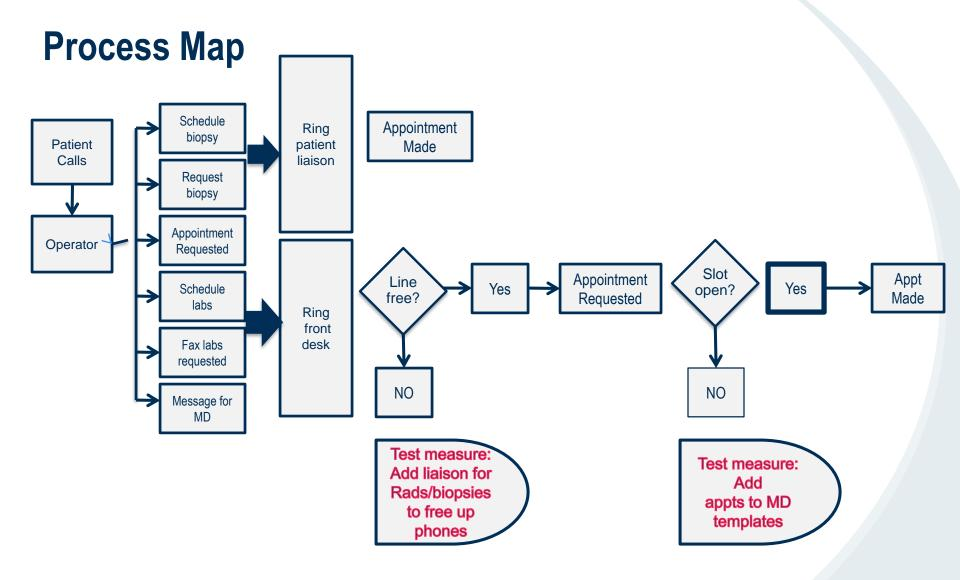


Wait time: wait time < 5 minutes when calling outpatient office Issue resolved: Issue resolved when phone call complete

Satisfaction: Patient satisfied with telephone system









Materials Developed

Telephone System Survey

Question	Response format
question	Never/Sometimes/
	Usually/Always
When I call, an operator answers within two minutes.	N/S/U/A
When I call, an operator answers within five minutes.	N/S/U/A
When I call, I'm transferred to the correct person, the first time.	N/S/U/A
After I've told the operator my issue, I am transferred to the correct person within two minutes.	N/S/U/A
After I've told the operator my issue, I am transferred to the correct person within five minutes.	N/S/U/A
When my call is complete, my issue has been addressed.	N/S/U/A
When I call for a follow up appointment, the appointment is made when I am on the phone.	N/S/U/A
When I hang up the phone, I've left a voice mail as my final action.	N/S/U/A
When I call, I'm satisfied with the telephone service.	N/S/U/A





Materials Developed

Operator Data Collection Sheet

Name	Message for MD	Billing	Pharmacy	Symptom (triage)	Meds	MD Appt	Lab appt	Treat appt	Schedule Rads blood biopsy	Other



Conclusions

- FD staff reported that they experienced less difficulty with finding slots
- Exceeded goal of 80% patients with decreased phone wait times: 82%
- Did not meet goal of 80% call reason resolved at call resolution: 76%
- Using a patient liaison to schedule all radiology and biopsies appeared to decrease patient perceived waits on phones
- Patient satisfaction did increase after changing physician templates and creating liaison position
 - Goal: 68%, result was 80%



Lessons learned

- Suspicious of results
 - Possible survey fatigue; practice also submitted general survey at same time
- Phone survey likely did not capture patient experience
- Need quantifiable measures to better reflect problem and improvement
- Gaps in training impede flow
- Needed to better understand flow of operatorfront desk before making changes
 - Direct observation needed



Next Steps/Plan for sustainability

- Manually collect data on calls to operator and FD
- Listen to audio files from operator and FD
- Patient focus group
- Test of change: reinstitute limited automated operator to separate out appointment calls and have designated protected appointment line staff
- New measures to better test patient experience
 - Time patient calls for an appointment/time appointment is made
 - Continue patient satisfaction surveys
- Study training of FD with specific policies as well
 - Evaluate compliance with "activity trail" for Radiology/Biopsies
 - Gaps in training impede flow
- Mandatory monthly meetings



Regional Cancer Care Associates-Central Jersey Division

Improving Telephone Call Wait Times, Call Resolution, and Satisfaction for Patients Utilizing Oncology Outpatient Telephone System

AIM: By February 2014, 80% of RCCA-CJ Division's outpatients will perceive a telephone call wait time less than 5 minutes, 80% will have their telephone call reason resolved at call completion and 68% will be satisfied with the phone system.

INTERVENTION:

Change MD templates to increase number of pt appointments
Create protected pt liaison position with no other front desk tasks.
Monthly FD meetings to discuss progress, problems, changes, and ensure compliance
Standardized front desk training to improve efficiency

TEAM: RCCA-CJ Division

Front Desk Managers: Tom Ryan,

Stacy Rosa

Front Desk Staff

Project Sponsor:

Bruno Fang, MD

Improvement Coach:

Amy Guthrie, RN

RESULTS: 100 outpatients surveyed



Wait time: wait time < 5 minutes when calling outpatient office Issue resolved: Issue resolved when phone call complete Satisfaction: Patient satisfied with telephone system

CONCLUSIONS:

- FD Staff reported they experiences less difficulty with finding appointment slots
- Exceeded 80% of patients having shortened wait time: 82%
- Using a patient liaison to schedule all radiology and biopsies appeared to decrease patient's perceived waits on phones
- Exceeded goal of improving patient satisfaction by 10%: 22% increase.
- FD staff morale improved.

NEXT STEPS:

- Manually tally calls to operator/FD; Listen to audio files
- Test of change: reinstitute limited automated operator to separate out appointment calls and have designated protected appointment line staff
- Track time patient calls for an appt/time appointment is made
- Continue patient satisfaction surveys
- Study training of FD with specific policies as well



